
EMI Bead Cores

Type: **EXCEL**



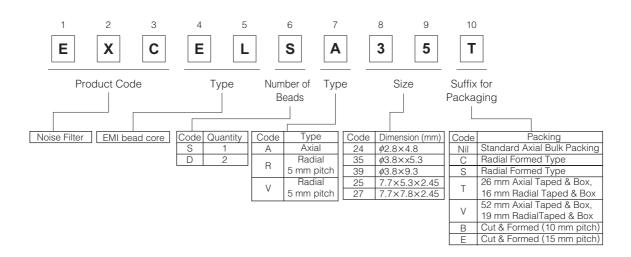
■ Features

- For reduction of high-frequency noise
- Low cost noise filter
- Axial and radial taped types are available for automatic insertion machines

■ Recommended Applications

- Digital equipment such as PCs, word processors, printers, HDD, PPC, and communication equipment.
- Digital audio and video equipment.
- AC adapters, and switching power supplies.
- Electronic musical instruments, and other digital equipment.

■ Explanation of Part Numbers



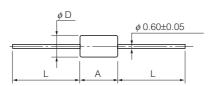
■ Ratings

| Part Number | Impedance $^{(1)}$ (Ω) | DC Resistance $(m\Omega)$ | Insulation Resistance (MΩ) | Rated Current (A DC) | Category Temp. Range (Operating Temp. Range) (°C) |
|-------------|-------------------------------|---------------------------|----------------------------|-------------------------|---|
| EXCELSA24□ | 30 min. | | | | |
| EXCELSA35□ | 50 min. | | | | |
| EXCELSA39□ | 80 min. | 10 | 10 max. 10 min. | 7 max. | -25 to +85 |
| EXCELSR35□ | 50 min. | | | | |
| EXCELSV35□ | 50 min. | TO Max. | 10 111111. | / IIIax. | -23 10 +63 |
| EXCELDR25□ | 80 min. | | | | |
| EXCELDR27□ | 160 min. | | | | |
| EXCELDR35□ | 90 min. | | | | |

⁽¹⁾ Measurement Temperature: +20 °C, Measurement Frequency: 100 MHz

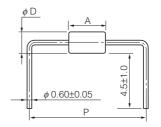
■ Dimensions in mm (not to scale)

EXCELSA24EXCELSA35EXCELSA39



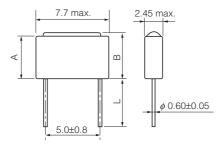
| ELSA24 | | ELSA24 | ELSA35 | ELSA39 |
|--------|---|-----------|-----------|-----------|
| | D | φ2.8 max. | φ3.8 max. | φ3.8 max. |
| | Α | 4.8 max. | 5.3 max. | 9.3 max. |
| | L | 10 min. | 20 min. | 18 min. |

● EXCELSA24B EXCELSA35B EXCELSA39E



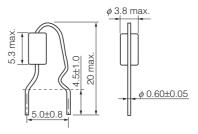
| | | ELSA24 | ELSA35 | ELSA39 |
|---|---|-------------------|-----------|-------------------|
| | D | <i>ϕ</i> 2.8 max. | φ3.8 max. | <i>ϕ</i> 3.8 max. |
| • | Α | 4.8 max. | 5.3 max. | 9.3 max. |
| | L | 10 min. | 20 min. | 18 min. |

EXCELDR25C EXCELDR27C

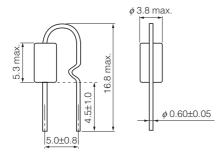


| | ELDR25C | ELDR27C |
|---|----------|----------|
| A | 5.3 max. | 7.8 max. |
| В | 7 max. | 9.5 max. |
| L | 4.5±1.0 | 8.0±1.0 |

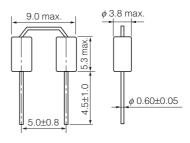
● EXCELSR35S



● EXCELSV35S



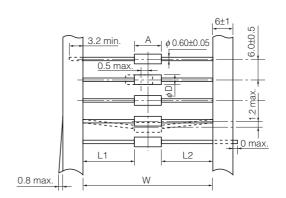
● EXCELDR35C



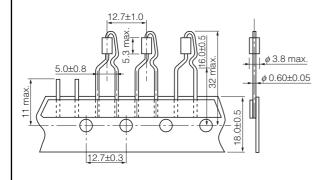
■ Taping Dimensions in mm (not to scale)

 EXCELSA24T EXCELSA35T EXCELSA24V EXCELSA35V EXCELSA39V

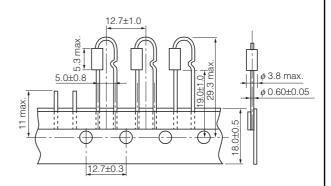
| | ELSA24T | ELSA35T | ELSA24V | ELSA35V | ELSA39V |
|--------------------------------|-----------|-----------|-------------------|-------------------|-------------------|
| D | φ2.8 max. | φ3.8 max. | <i>ϕ</i> 2.8 max. | <i>ϕ</i> 3.8 max. | <i>ϕ</i> 3.8 max. |
| Α | 4.8 max. | 5.3 max. | 4.8 max. | 5.3 max. | 9.3 max. |
| W | 26.0+0.5 | 26.0+0.5 | 52±1 | 52±1 | 52±1 |
| L ₁ –L ₂ | ≦0.5 | ≦0.5 | ≦0.5 | ≦0.5 | ≦0.5 |



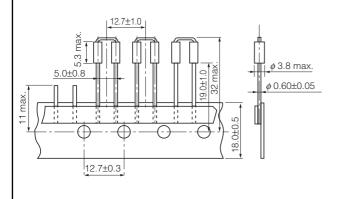
● EXCELSR35T



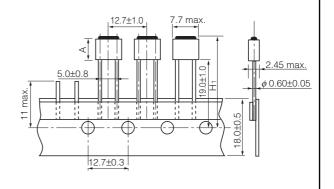
● EXCELSV35V



EXCELDR35V

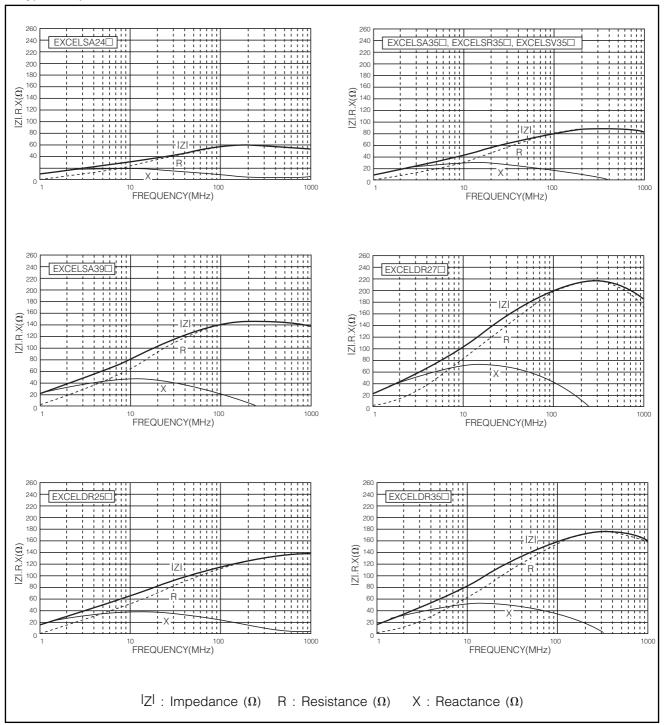


EXCELDR25V EXCELDR27V



| | ELDR25V | ELDR27V |
|----------------|---------|----------|
| Α | 5.3max. | 7.8max. |
| H ₁ | 27max. | 29.5max. |

■ Typical Impedance Characteristics



■ Packaing Methods

| Part Number | Mass (Weight) [mg/pc.] | Standard Quantity |
|-------------|------------------------|-------------------|
| EXCELSA24 | 237 | 2000 pcs. |
| EXCELSA24B | 195 | 2000 pcs. |
| EXCELSA24T | 237 | 2000 pcs. |
| EXCELSA24V | 297 | 2000 pcs. |
| EXCELSA35 | 462 | 1000 pcs. |
| EXCELSA35B | 354 | 2000 pcs. |
| EXCELSA35T | 402 | 1000 pcs. |
| EXCELSA35V | 462 | 1000 pcs. |
| EXCELSA39 | 648 | 1000 pcs. |
| EXCELSA39E | 558 | 2000 pcs. |
| EXCELSA39V | 648 | 1000 pcs. |
| EXCELSR35S | 390 | 2000 pcs. |
| EXCELSR35T | 470 | 1000 pcs. |
| EXCELSV35S | 310 | 2000 pcs. |
| EXCELSV35V | 470 | 1000 pcs. |
| EXCELDR25C | 528 | 2000 pcs. |
| EXCELDR25V | 606 | 2000 pcs. |
| EXCELDR27C | 700 | 2000 pcs. |
| EXCELDR27V | 860 | 2000 pcs. |
| EXCELDR35C | 660 | 2000 pcs. |
| EXCELDR35V | 741 | 1000 pcs. |

∆Safety Precautions

The following are precautions for individual products. Please also refer to the precautions common to EMI Filters, Fuses, and Sensors(MR Elements) shown on page EX2 of this catalog.

- 1. Use rosin-based flux or halogen-free flux.
- 2. For cleaning, use an alcohol-based cleaning agent. Before using any other type, consult with our sales person in advance.
- 3. Carefully handle EMI Bead Cores (hereafter called the bead cores) so as not to apply excessive mechanical stress to their bodies in order to avoid damaging them.
- 4. Store the bead cores in a location with a temperature ranging from -5 °C to +40 °C and a relative humidity of 40 % to 60 %, where there are no rapid changes in temperature or humidity.
- 5. Use the bead cores within a year after the date of the outgoing inspection indicated on the packages.

Panasonic

△Safety Precautions (Common precautions for EMI Filters, Fuses, and Sensors[MR Elements])

- When using our products, no matter what sort of equipment they might be used for, be sure to make a written agreement on the specifications with us in advance. The design and specifications in this catalog are subject to change without prior notice.
- Do not use the products beyond the specifications described in this catalog.
- This catalog explains the quality and performance of the products as individual components. Before use, check and evaluate their operations when installed in your products.
- Install the following systems for a failsafe design to ensure safety if these products are to be used in equipment where a defect in these products may cause the loss of human life or other significant damage, such as damage to vehicles (automobile, train, vessel), traffic lights, medical equipment, aerospace equipment, electric heating appliances, combustion/gas equipment, rotating equipment, and disaster/crime prevention equipment.
- * Systems equipped with a protection circuit and a protection device
- * Systems equipped with a redundant circuit or other system to prevent an unsafe status in the event of a single fault

(1) Precautions for use

- These products are designed and manufactured for general and standard use in general electronic equipment (e.g. AV equipment, home electric appliances, office equipment, information and communication equipment)
- These products are not intended for use in the following special conditions. Before using the products, carefully check the effects on their quality and performance, and determine whether or not they can be used.
 - 1. In liquid, such as water, oil, chemicals, or organic solvent
 - 2. In direct sunlight, outdoors, or in dust
 - 3. In salty air or air with a high concentration of corrosive gas, such as Cl2, H2S, NH3, SO2, or NO2
 - 4. Electric Static Discharge (ESD) Environment
 - These components are sensitive to static electricity and can be damaged under static shock (ESD).
 - Please take measures to avoid any of these environments.
 - Smaller components are more sensitive to ESD environment.
 - 5. Electromagnetic Environment
 - Avoid any environment where strong electromagnetic waves exist.
 - 6. In an environment where these products cause dew condensation
 - 7. Sealing or coating of these products or a printed circuit board on which these products are mounted, with resin or other materials
- These products generate Joule heat when energized. Carefully position these products so that their heat will not affect the other components.
- Carefully position these products so that their temperatures will not exceed the category temperature range due
 to the effects of neighboring heat-generating components. Do not mount or place heat-generating components
 or inflammables, such as vinyl-coated wires, near these products (except Thermal Cutoffs).
- Note that non-cleaning solder, halogen-based highly active flux, or water-soluble flux may deteriorate the
 performance or reliability of the products.
- Carefully select a flux cleaning agent for use after soldering. An unsuitable agent may deteriorate the performance
 or reliability. In particular, when using water or a water-soluble cleaning agent, be careful not to leave water
 residues. Otherwise, the insulation performance may be deteriorated.

(2) Precautions for storage

The performance of these products, including the solderability, is guaranteed for a year from the date of arrival at your company, provided that they remain packed as they were when delivered and stored at a temperature of 5 °C to 35 °C and a relative humidity of 45 % to 85 %. (Micro Chip Fuses: Guaranteed for 6 months from the date of arrival at your company)

The performance of EMI Filters is guaranteed for 6 months or a year from the outgoing inspection date indicated on the packages, provided that they are stored at a temperature of -5 °C to +40 °C and a relative humidity of 40 % to 60 %. Check the guarantee period in the specifications. The performance of Thermal Cutoffs is guaranteed for a year from the outgoing inspection date indicated on the packages, provided that they are stored at a temperature of -10 °C to +40 °C and a relative humidity of 30 % to 75 %.

Even within the above guarantee periods, do not store these products in the following conditions. Otherwise, their electrical performance and/or solderability may be deteriorated, and the packaging materials (e.g. taping materials) may be deformed or deteriorated, resulting in mounting failures.

- 1. In salty air or in air with a high concentration of corrosive gas, such as Cl2, H2S, NH3, SO2, or NO2
- 2. In direct sunlight

<Package markings>

Package markings include the product number, quantity, and country of origin. In principle, the country of origin should be indicated in English.